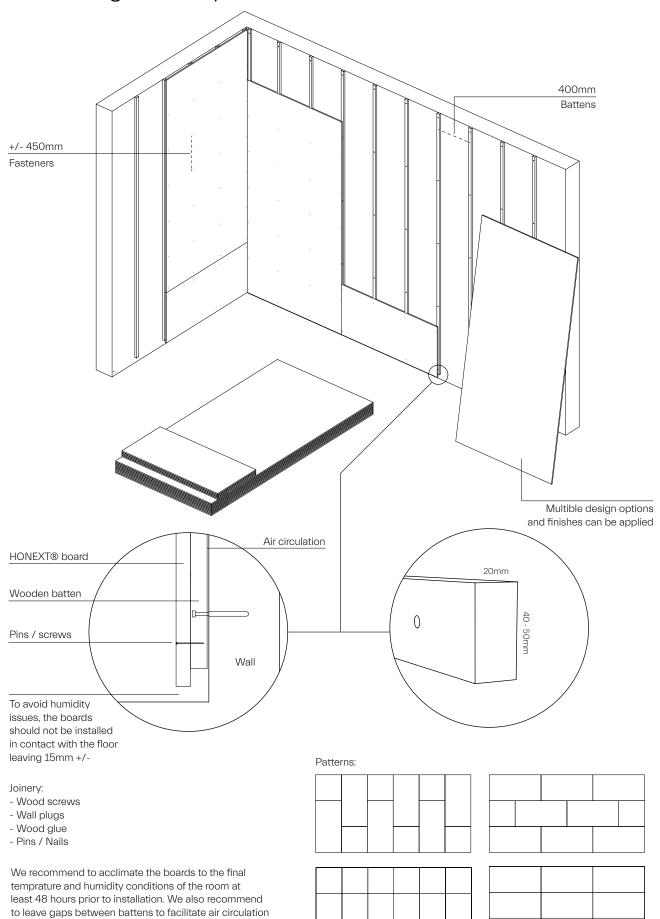
Installation manual: Wall Cladding



behind the cladding.

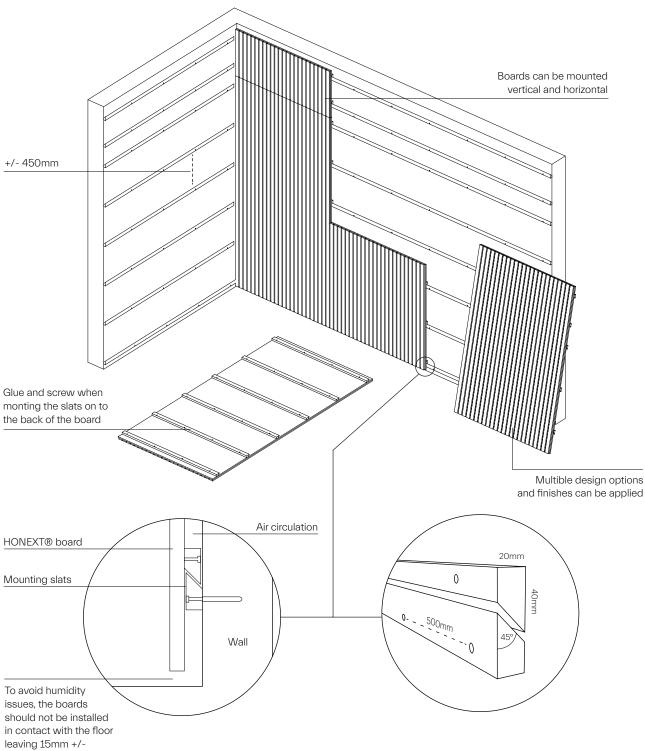
Wall cladding: fixed system



1 MARCH 2022



Wall cladding: hanging system

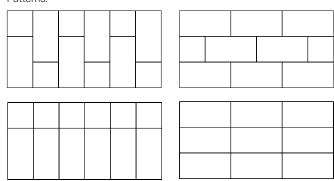


Joinery:

- Wood screws
- Wall plugs
- Wood glue

We recommend to acclimate the boards to the final temprature and humidity conditions of the room at least 48 hours prior to installation. We also recommend to leave gaps between battens to facilitate air circulation behind the cladding.

Patterns:



2 MARCH 2022



This leaflet is provided for information purposes only and no liability or responsibility of any kind is accepted by Honext Material S.L. or their representatives. Honext Material S.L. have used reasonable efforts to verify the accuracy of any advice, recommendation or information. Honext Material S.L. reserves the right to alteration of its products, production information and range without notice. As we continually update our technical datasheets please check on www.honextmaterial.com to ensure you have the latest version. For any query or clarification contact info@honextmaterial.com.

3 MARCH 2022